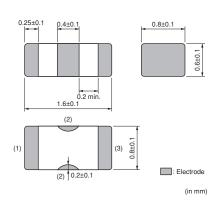
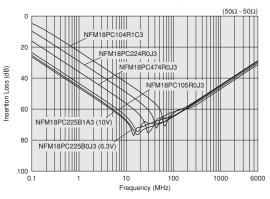
Noise Suppression Products/EMI Suppression Filters > EMIFIL® (Capacitor type) > Single Circuit Type for Large Current

Data Sheet

EMIFIL[®] (Capacitor type) Single Circuit Type for Large Current NFM18PC Series (0603 Size) Dimensions Dimensions NFM18PC (0.1 to 0.47µF, 2.2µF - 6.3V) NFM18PC (1µF, 2.2µF - 10V)



Insertion Loss Characteristics (Main Items)



Packaging

Code	Packaging	Minimum Quantity	
D	180mm Paper Tape	4000	
В	Bulk(Bag)	500	

Rated Value (packaging code)

Part Number	Capacitance	Rated Current	Rated Voltage	Insulation Resistance (min.)	Operating Temperature Range
NFM18PC104R1C3	0.1µF ±20%	2A	16Vdc	1000M ohm	-55 to +125°C
NFM18PC224R0J3	0.22µF ±20%	2A	6.3Vdc	1000M ohm	-55 to +125°C
NFM18PC474R0J3	0.47µF ±20%	2A	6.3Vdc	1000M ohm	-55 to +125°C
NFM18PC105R0J3	1.0µF ±20%	4A	6.3Vdc	500M ohm	-55 to +105°C
NFM18PC225B0J3	2.2µF ±20%	2A	6.3Vdc	200M ohm	-40 to +85°C
NFM18PC225B1A3	2.2µF ±20%	4A	10Vdc	200M ohm	-40 to +85°C

Number of Circuit: 1

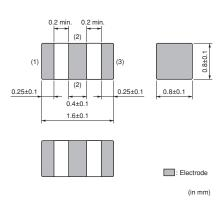
Continued on the following page. $|\mathcal{A}|$

This data sheet is applied for CHIP EMIFIL® used for General Electronics equipment for your design.

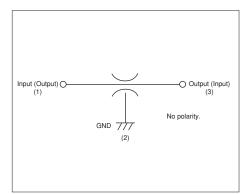
/Note:

1. This datasheet is downloaded from the website of Murata Manufacturing co., ltd. Therefore, it's specifications are subject to change or our products in it may be discontinued without advance notice. Please check with our sales representatives or product engineers before ordering.

2. This datasheet has only typical specifications because there is no space for detailed specifications. Therefore, please approve our product specifications or transact the approval sheet for product specifications before ordering.



Equivalent Circuit



Data Sheet

Continued from the preceding page.

■ ①Caution/Notice

Do not use products beyond the rated current and rated voltage as this may create excessive heat and deteriorate the insulation resistance.

Notice

Solderability of Tin plating termination chip might be deteriorated when low temperature soldering profile where peak solder temperature is below the Tin melting point is used. Please confirm the solderability of Tin plating termination chip before use.

2

This data sheet is applied for CHIP EMIFIL® used for General Electronics equipment for your design.

/Note:

1. This datasheet is downloaded from the website of Murata Manufacturing co., ltd. Therefore, it's specifications are subject to change or our products in it may be discontinued without advance notice. Please check with our sales representatives or product engineers before ordering.

2. This datasheet has only typical specifications because there is no space for detailed specifications. Therefore, please approve our product specifications or transact the approval sheet for product specifications before ordering.



Mouser Electronics

Authorized Distributor

Click to View Pricing, Inventory, Delivery & Lifecycle Information:

Murata:

NFM18PC224R0J3D NFM18PC474R0J3D NFM18PC105R0J3D NFM18PC104R1C3D NFM18PC225B1A3D